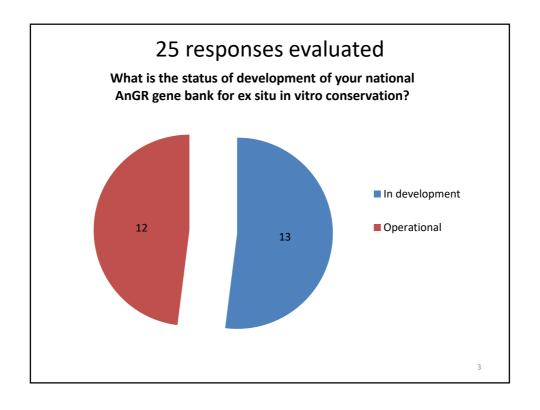
Final Results of the AHA on
Development of specifications
for a modern gene bank
documentation software
(CryoWEB 2.0) and further steps

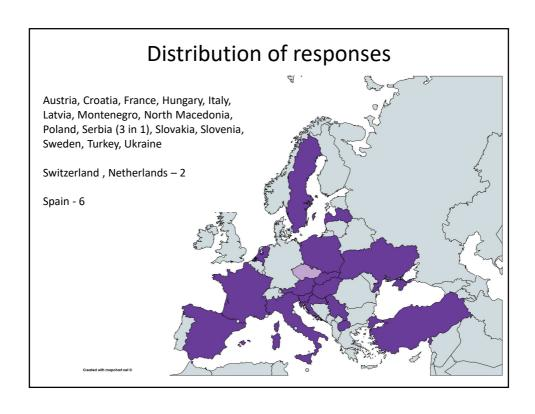
ERFP WG Ex situ conservation meeting 02.07.2021

1

# Aim of the survey

- Review current status of documentation of farm animal gene banks (ex situ in vitro) across Europe
- Identify the information needs of the various countries
- Help preparing functional specifications for modern gene bank documentation software





# Respondents grouped by number of breeds

#### Group A − 2 gene banks

- Breeds>140
- Species>10
- Donors>7000
- Samples>300000

#### Group B – 5 gene banks

- Breeds 30-55
- Species 5-8
- Donors 400-4000
- Samples 73000-205000

#### Group C – 7 gene banks

- Breeds 10-20
- Species 2-7
- Donors ?-140
- Samples 250-60000

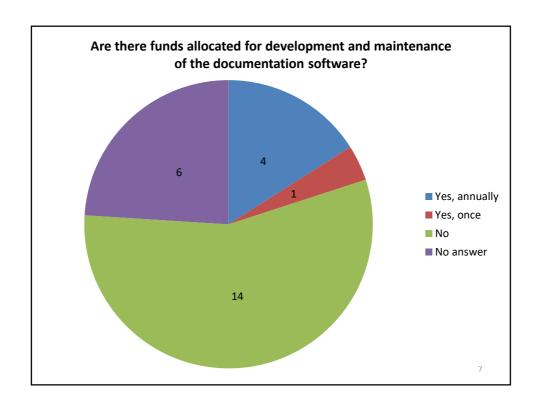
#### Group D – 11 gene banks

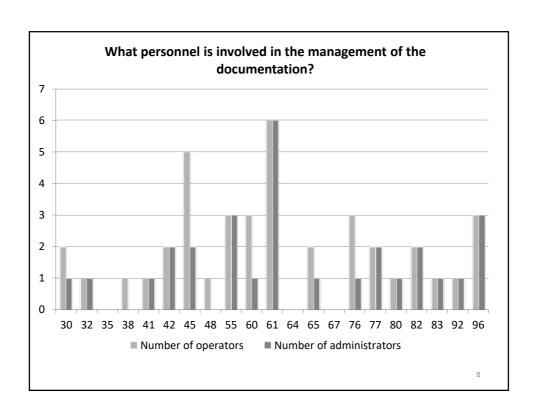
- Breeds 2-9
- Species 1-6
- Donors 20-1600
- Samples ?-52000

5

# Persons employed by the national gene bank

- Most of the respondent gene banks report:
  - less than 6 employed persons
  - less than 3 full time equivalent persons
- The 2 larges gene banks report 2 or less full time equivalent persons





### Setup and documentation

- Gene banks are very different in size and organization
- Material of choice semen
- Mostly core collections
- Mostly centralized management by public institution
- Limited personnel
- Documentation is also heterogeneous
- Heavy usage of Spreadsheets
- Some data still on paper
- Data is not open to the general public
- No funds allocated for development and maintenance of documentation software

0

#### Wish list

- · Data upload to EFABIS
- More flexibility in reports creation (e.g. reports by organization)
- Control of data access dependent on the user creation of IS to serve more genebanks, so the users can only see their own data and samples
- Easy export functionality (CSV file)
- Counter to easily determine how many straws are still kept on the tank from a specific session and for each specific animal
- Interface deleting number of doses of multiple samples
- Genomic data storage link to our genebank database
- The possibility to import data from a template spreadsheet (e.g. format xls)

### No common action

	Country level	ERFP level
Costs	+++	<del>-</del>
Personnel	+++	+
Maintenance	+++	+

Each country develops the software it requires on its own

Individual country joins Animal-Grin as a full-member

1

# Common action for all EUGENA members

	Country level	ERFP level
Costs	+	++
Personnel	+	++
Maintenance	+	++

ERFP develops simple software for gene bank documentation, in order for the EUGENA member countries to meet minimum data standards of documentation (i.e. CryoWEB 2.0).

#### Common action for all ERFP members

	<b>Country level</b>	ERFP level	
Costs		+	+++
Personnel		+	+++
Maintenance		+	+++

ERFP develops and maintains a common software that can be used by all countries

ERFP joins Animal-Grin as representative for Europe and provides required permanent personnel.

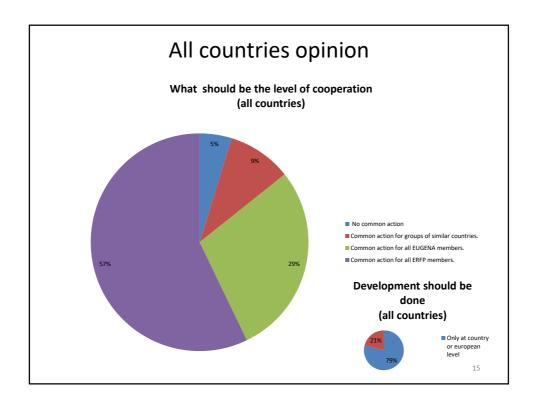
13

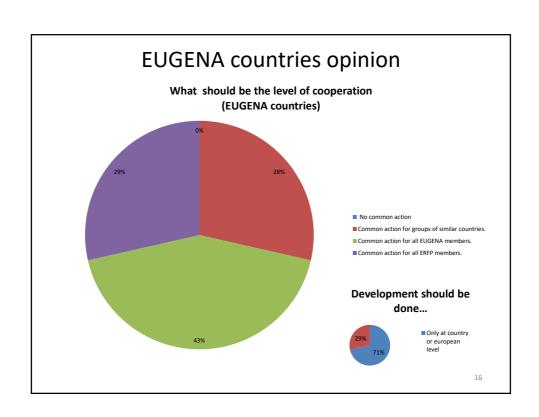
# Common action for groups of similar countries

	Country level	ERFP level
Costs	++	+
Personnel	++	+
Maintenance	++	+

Groups of countries with similar requirements develop common software that suits their needs

Groups of countries with similar requirements join Animal-Grin





### **BASIC REQUIREMENTS**

17

# General requirements

- Open source
- Follow the FAIR principles
- User interface accessible via LAN or WAN over a secure connection (optional two-factor authentication)
- User interface in the national language
- All user actions should be recorded and kept in history
- Option to revert the last action

#### Modules

- Donor animals
- Storage facilities
- Samples
- · Reports and queries
- Requesting of material
- Users management
- Journal log
- Backup and restore

19

#### **Donor animals**

- Registration of new
- Modification of donor data
- Deletion of an animal
- Search for animals with certain characteristics
- · Adding other data fields to the donor record
- Visualization of the animals on the map with links to the animal data and stored material

### Storage facilities

- Describe a storage facility by defining the number of levels, their types and identification
- · Import storage facility structure from file
- Export selected storage facilities structure to file
- Move selected elements of one facility (with or without their germplasm content) to another
- Modify storage facility data (e.g. rename tank)
- Visualize the storage facilities, allowing the user to browse through the levels

21

## Samples

- · Record new sample with its distribution in the storage facilities
- Import new sample data from file into the database
- Move selected samples from one location another via the web interface
- Move samples to another location reading data from file
- Record sample usage (taking samples out from the gene bank)
- · Modify sample data (e.g. correct vessel identification)
- Erase sample from the system
- Keep history of all sample movements and usage
- Search for a sample by number of parameters provided by the user (e.g. samples from a certain donor, all material stored on a certain date, etc.)
- Provide user with information about:
  - The location of a certain sample on a certain date
  - The content of a certain storage facility on a certain date
  - History of all movements of a sample

### Reports and queries

- Drill down browsing of the collection starting from species->donors->samples
- Drill down browsing of the collection starting from certain storage facility
- Browsing the collection by starting from map of donor locations->samples
- Search for germplasm material by set of parameters (e.g. by species, by donor, etc.)
- Generate general statistics about donors per sample type, donors per breed and species, samples per location, samples per breed and year
- Export aggregated statistics data for upload in EFABIS/DAD-IS
- Export aggregated statistics data for upload in EUGENA
- Export all the information related to one level of the storage facilities (e.g. one tank) in structured format
- · Export all the information related to one donor in structured format
- Export all the information related to one sample in structured format

23

# Requesting of material

- Allow organizations and persons to request material from the gene banks
- Allow gene banks managers to approve or reject a request
- Allow reservation of material (after approved request) in order to block it from using for other purposes

### Users management

- Adding new
- Modifying user
- Changing user access rights
- · Blocking user

25

## Journal log

- Provides the gene bank manager and administrator with information about the user activities
- Daily/monthly report with the log in and log out times of all users
- Report about the modifications done by a certain user
- Report about the modifications done in certain module

## Backup and restore

- Archives all the data to external file on a regular interval
- Allows restoring of the database to its state at a certain date from external archive file

27

### Ad hoc action members

- Francisco Javier Cuevas Gozalo Spain
- Sipke-Joost Hiemstra Netherlands
- Ina Hulsegge Netherlands
- Eva-Marie Stålhammar Sweden
- Ewa Sosin-Bzducha Poland
- Delphine Duclos France
- Nataliia Reznikova Ukraine
- Danijela Bojkovski Slovenia
- Zhivko Duchev Bulgaria
- Fernando Tejerina Ampudia Ex Situ WG